SHOWER
Pressure Balancing Shower
System - Shower with
Handshower
G-7295-LM55S







Information

- 1/2" pressure balancing valve with diverter and trim
- 8" showerhead with 12" wall-mounted shower arm
- Showerhead features no-clog, easy-clean spray nozzles
- Handshower set with wall bracket and 59" hose (PVD finishes use 59" flex hose)
- Optional extension kit
- Flow rates: showerhead ≤ 1.8 max gpm, handshower ≤ 1.5 max gpm
- ADA
- CALGreen







- 1/2" rough valve w/diverter, trim plate and handle
- 8" showerhead with 12" arm & flange
- Flow rates: showerhead ≤ 1.8 max gpm, handshower ≤ 1.5 max gpm
- Wall bracket handshower set with 59" hose
- Showerhead features no-clog, easy-clean spray nozzles
- Optional extension kit

Available Finishes

- Polished Chrome G-7295-LM55S-PC
- Brushed Nickel G-7295-LM55S-BNi
- Polished Nickel G-7295-LM55S-PN
- Olive Bronze*
 G-7295-LM55S-OB*
- Brushed Gold*
 G-7295-LM55S-BAU*

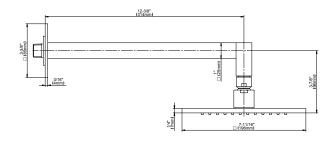
Code Compliance

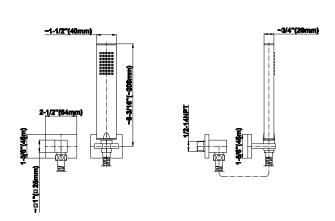
CALGreen

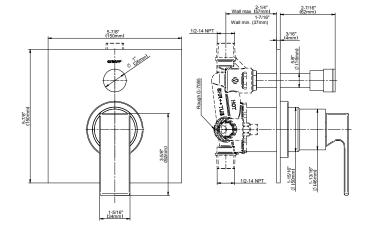
Warranty

Limited lifetime warranty

For complete warranty information go to https://www.graff-faucets.com/en/info/faqs







^{*} Special order finish- call for availability





Information

- Anti-scald protection
- 1/2" universal inlets/outlets with male threads
- Built-in service stops
- Push-button diverter
- For use with tub & shower configuration
- Supplied with protective plastic guard





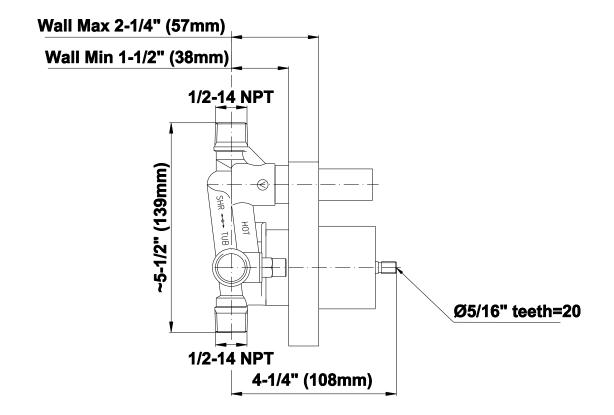


- Anti-scald protection
- 1/2" universal inlets/outlets with male threads
- Built-in service stops
- Push-button diverter
- For use with tub & shower configuration
- Supplied with protective plastic guard

Warranty

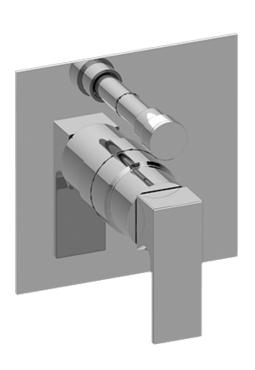
• Limited lifetime warranty

For complete warranty information go to www.graff-faucets.com/en-nam/warranty





G-7090-LM55S-T



Information

- Single metal handle, decorative trim plate
- Includes push-button diverter
- Use with G-7055 pressure balancing rough valve
- ADA







- Single metal handle, decorative trim plate
- Includes push-button diverter
- Use with G-7055 pressure balancing rough valve

Available Finishes

- Polished Chrome G-7090-LM55S-PC-T
- Brushed Nickel G-7090-LM55S-BNi-T
- Polished Nickel G-7090-LM55S-PN-T
- Olive Bronze* G-7090-LM55S-OB-T*
- Brushed Gold*
 G-7090-LM55S-BAU-T*

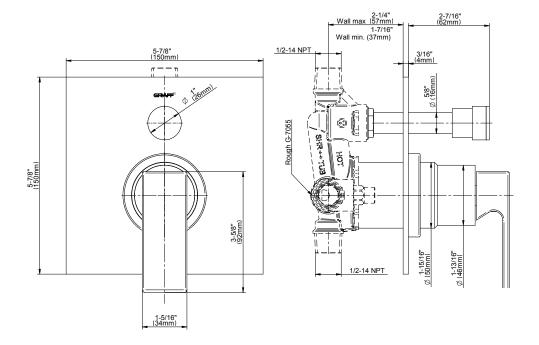
Code Compliance

ADA

Warranty

• Limited lifetime warranty

For complete warranty information go to https://www.graff-faucets.com/en/info/faqs



The measurements shown are for reference only. Products and specifications shown are subject to change without notice. Revised 1/2018. www.graff-designs.com | phone: 800-954-4723

^{*} Special order finish-call for availability

SHOWER
Pressure Balancing Shower
System - Shower with
Handshower
G-7295-LM55S







Information

- 1/2" pressure balancing valve with diverter and trim
- 8" showerhead with 12" wall-mounted shower arm
- Showerhead features no-clog, easy-clean spray nozzles
- Handshower set with wall bracket and 59" hose (PVD finishes use 59" flex hose)
- Optional extension kit
- Flow rates: showerhead ≤ 1.8 max gpm, handshower ≤ 1.5 max gpm
- ADA
- CALGreen









- 1/2" rough valve w/diverter, trim plate and handle
- 8" showerhead with 12" arm & flange
- Flow rates: showerhead ≤ 1.8 max gpm, handshower ≤ 1.5 max gpm
- Wall bracket handshower set with 59" hose
- Showerhead features no-clog, easy-clean spray nozzles
- Optional extension kit

Available Finishes

- Polished Chrome G-7295-LM55S-PC
- Brushed Nickel
 G-7295-LM55S-BNi
- Polished Nickel G-7295-LM55S-PN
- Olive Bronze*
 G-7295-LM55S-OB*
- Brushed Gold*
 G-7295-LM55S-BAU*

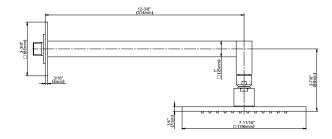
Code Compliance

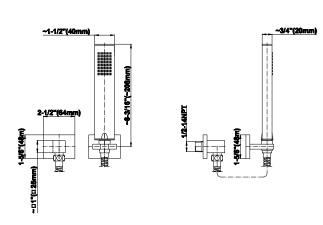
CALGreen

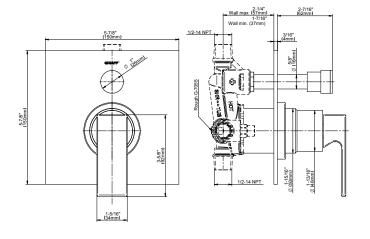
Warranty

Limited lifetime warranty

For complete warranty information go to https://www.graff-faucets.com/en/info/faqs







^{*} Special order finish- call for availability



G-8355



Information

- 8" square, low-profile rainshower head
- 12" shower arm and flange
- 144 no-clog, easy-clean rubber spray nozzles
- Showerhead flow rate ≤ 1.8 max gpm
- CALGreen







- 1/4" thick, 8" round, low-profile rain showerhead
- 12" shower arm includes flange
- 144 no-clog, easy-clean rubber spray nozzles
- 1/2" NPT male thread inlet
- Showerhead flow rate ≤ 1.8 max gpm

Available Finishes

- Polished Chrome G-8355-PC
- Brushed Nickel
 G-8355-BNi
- Polished Nickel G-8355-PN
- Unfinished Brass*G-8355-UB*
- SteelnoxG-8355-SN
- Olive Bronze*
 G-8355-OB*
- Architectual Black with Chrome Accents*
 G-8355-PC/BK*
- Gold*
 G-8355-AU*
- Brushed Gold*G-8355-BAU*

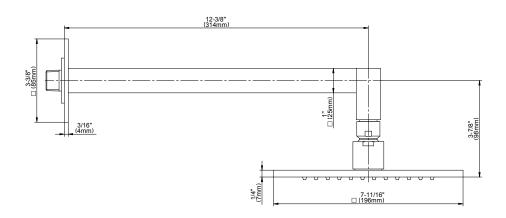
Code Compliance

CALGreen

Warranty

Limited lifetime warranty

For complete warranty information go to www.graff-designs.com/en-nam/warranty





G-8649



Information

- Handshower with holder
- 59" shower hose and wall supply elbow
- Bracket fits all hoses with conical nut
- Handshower flow rate ≤ 1.5 max gpm
- Includes internal backflow preventer
- CALGreen



